The EEF P4C-2 trial

Revised presentation of Appendix I with trial groups side by side to facilitate comparison

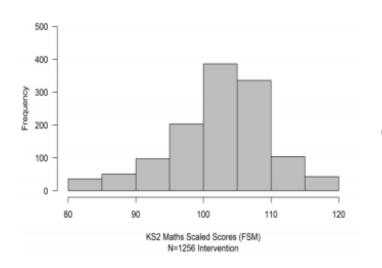
Free school meal (FSM) pupils

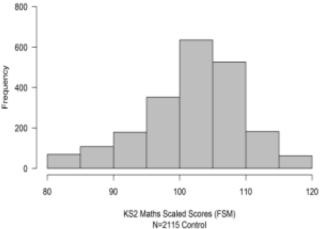
Scores by trial group. Intervention group left. Control group right

Frequency Frequency KS2 Reading Scaled Scores (FSM) N=1248 Intervention KS2 Reading Scaled Scores (FSM) N=2110 Control

KS2 Reading scores. Free school meal subset



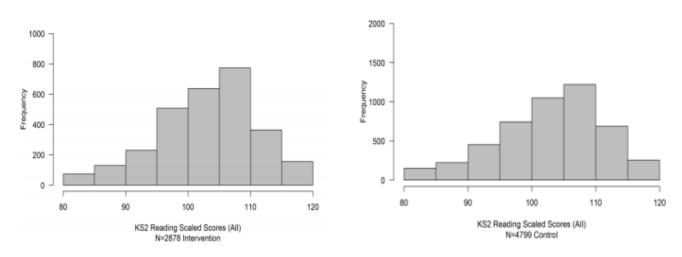




All pupils

Scores by trial group. Intervention group left. Control group right

KS2 reading score. All pupils



KS2 maths score. All pupils

